


# **Paper Hibiscus Activity Sheet**

Tok-Bah's garden in *Night Lights* is full of beautiful smelling plants such as orchids hibiscus and guava trees. There are also many kinds of palms and ferns. Hibiscus plants grow all across Malaysia.

In this project, you can make beautiful single flowers or a whole table arrangement just like this one!



## You will need these items:

1 x A4 sheets of Light Pink, Dark Pink, Lime Green, Mid Green and Dark Green Paper Round silver cake board or paper plate Scissors and skewer Coloured pipe cleaners and small pom poms Adhesive tape, Glue stick and BluTack

## **Templates & Instructions**

Templates for the hibiscus and tropical leaves are on the next few pages.

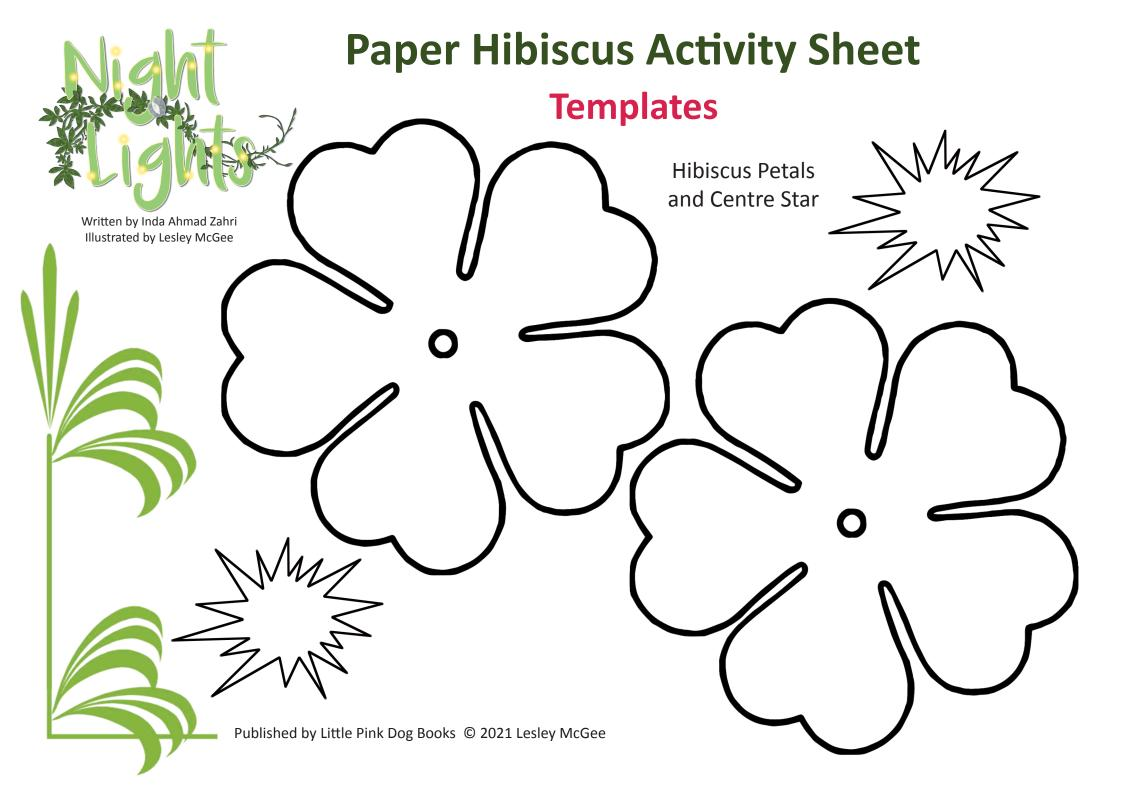
If your prefer, cut your own leaf shapes, because this is your tropical project.

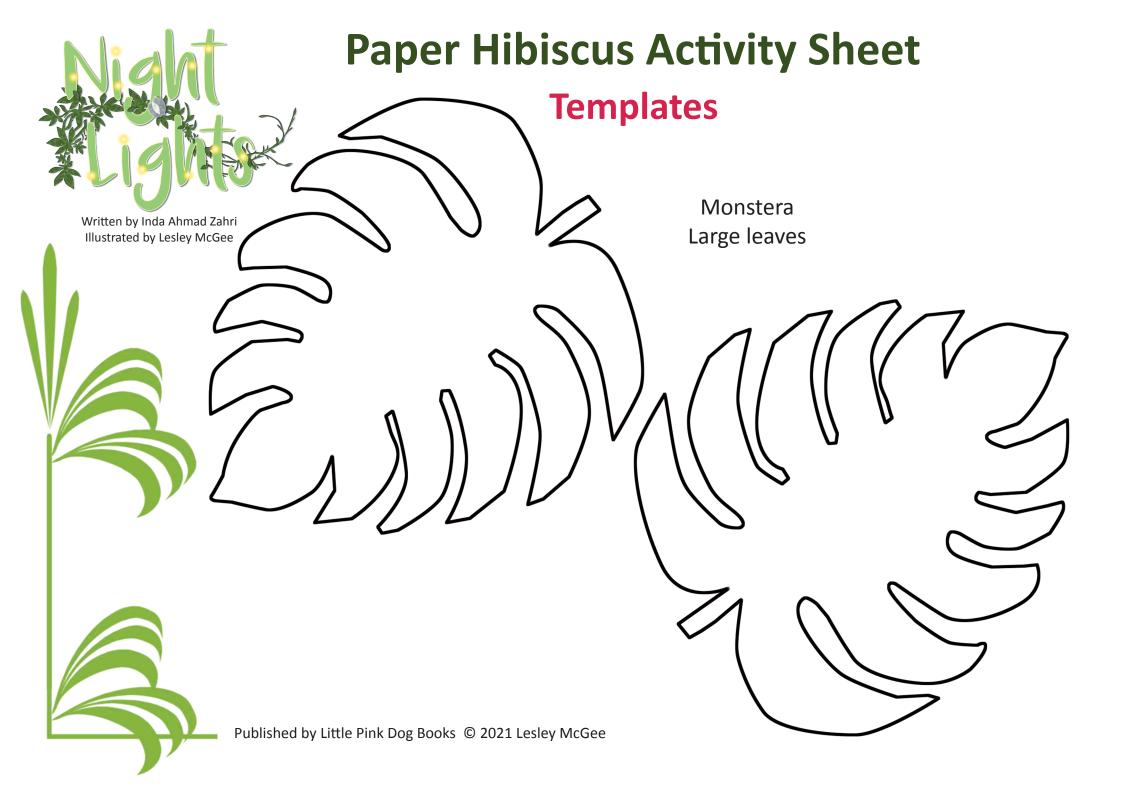
# Did you know that the Hibiscus is the National flower of Malaysia?

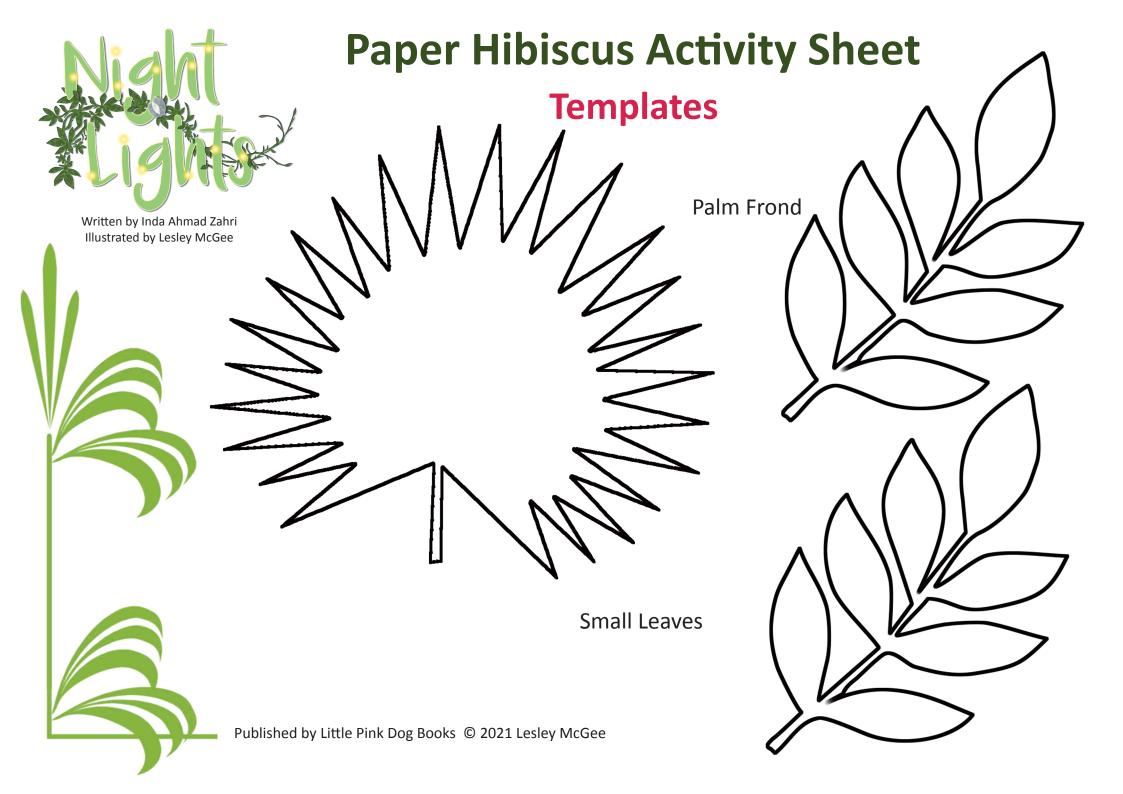
The name Bunga Raya Hibiscus means "celebratory flower", to reflect the celebration of unity in a multicultural nation.



Published by Little Pink Dog Books © 2021 Lesley McGee







# Published by Little Pink Dog Books © 2021 Lesley McGee

## Written by Inda Ahmad Zahri Illustrated by Lesley McGee

# **Paper Hibiscus Activity Sheet**

- Print the Hibiscus petal template on dark Pink paper.
- Print the Hibiscus centre template on light Pink paper.
- Print the 3 leaf templates on the different coloured green paper.
   You may like to cut your own leaf shapes if you prefer.

# How to make your tropical display




1. Cut out all of the pieces and turn them over so that any print lines won't show.



**4.** Glue a coloured pom pom to the top of the pipecleaner and gently curl the base of each petal inwards.



**2.** Glue the centre onto the petals then gently punch a small hole in the middle.



**5.** Arrange and glue the leaves to the silver cake base.



**3.** Cut a 6cm piece of pipe cleaner and push it through the centre hole, bend a little at the back of the petals and tape.



6. Fix the flowers to the centre of the leaves with Blu Tak.

And what a beautiful display